

SKILL, QUALITY AND EXPERIENCE

It's one thing to be a world leader

It's quite another to develop products that really are world leaders

TROAX lightweight yet secure mesh panels have an important job to do: to make an area safe. Our systems are well-planned and carefully developed to cope with great stresses. Feedback from our customers and our skilled employees makes it possible to offer the strongest and most intelligent systems in our sector.







Three strong market segments

Troax delivers a broad range of high-quality safety solutions all over the world.

TROAX systems are marketed in three market segments: automation and robotics, material handling and logistics, and storage and property protection. By dividing operations up in this way, we can focus completely on the requirements and technical aspects within each market segment.



Automation and robotics

Today's modern industry with advanced processes places significant demands on safety. In particular, there is a great need for controlled access for authorised personnel. Troax mesh panels are based on a carefully developed modular system that also includes special adaptations.



Material handling and logistics

TROAX can meet all requirements for storage and security. We are suppliers to all types of industry - from traditional manufacturers that require large-scale flows and volumes through their factories to facilities with high-bay storage and retail storage. We can meet all your requirements and we offer complete solutions.




Storage and property protection

Whether it's a question of new development or renovation of an existing installation, we are convinced that you will find our products easy to work with. Your unique needs and our creativity have contributed to our constant product development, giving rise to our motto: "Secure storage must be simple".



Table of contents

Global presence	4-5, 24	Swing door and Sliding doors	18-19	
Systems and Accessories	6-7	Panels	20	
Example installations	8-9	Information - Locks	21	
The broad perspective	10-11	END and Cut profiles	22	
Ceiling and Server rooms	12-13	Mesh Shelf Panels	22	
Drawings and 3D	14	Customer login	23	
Musca Systems	15	Testing	23	
Example installations	16-17			









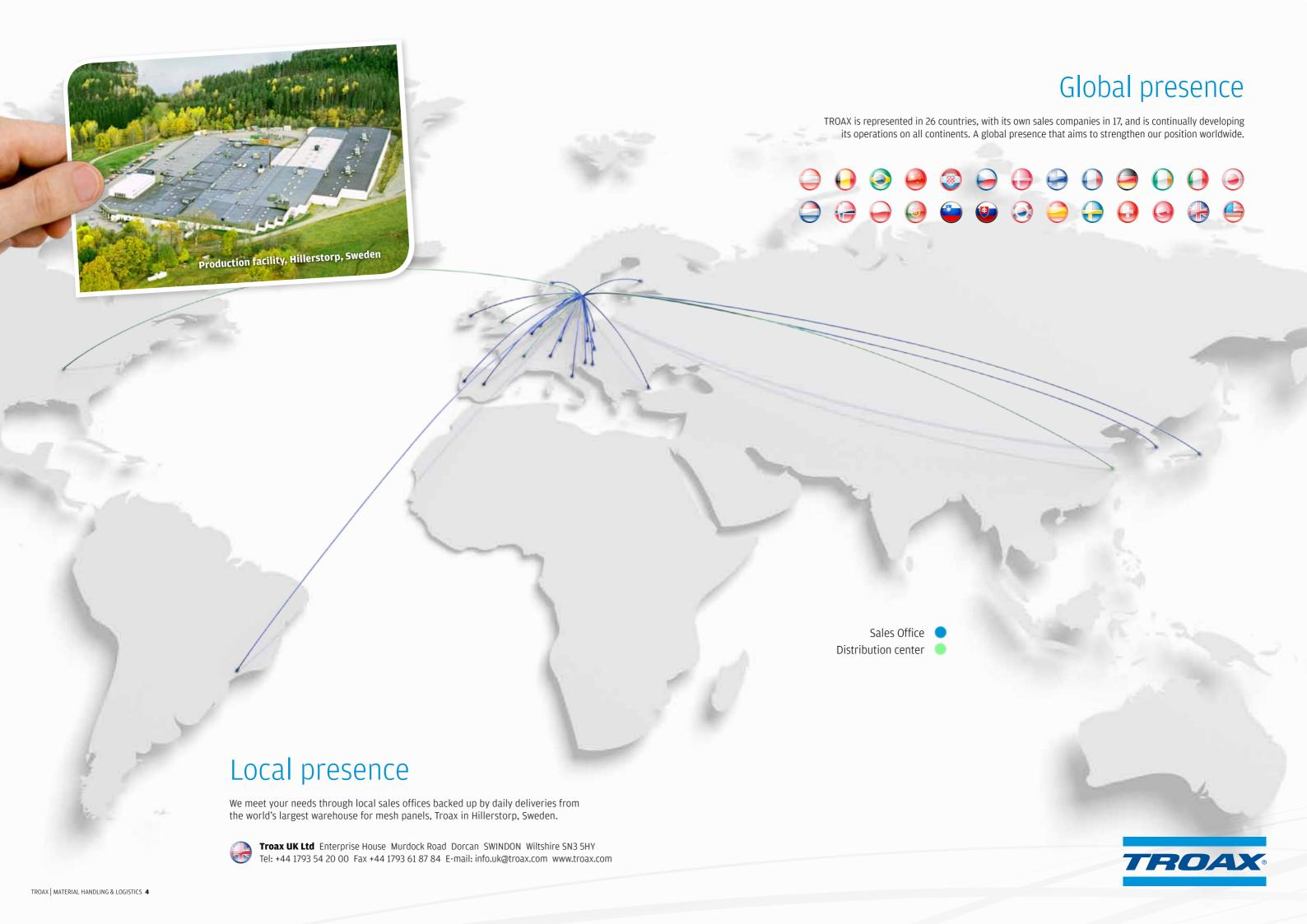
Sustainable product development

TROAX's own research and development department has been entrusted with continuous optimisation of our products and system solutions.

You should always feel confident with us and our products. This is therefore one of the most important parts of our business and our continued ability to translate ideas into strong products of high quality. All for your safety.

TROAX has an environment-friendly, flexible and streamlined production process. We are certified according to quality management system ISO 9001 and environmental management system ISO 14001, and we work continuously on improvements to our quality and environmental performance.





Build to suit your requirements with our system solutions It is no coincidence that our systems can be adapted and constructed to suit your specific needs. Everything is well planned down to the smallest detail. Our systems can be combined with each other, something that is unique and creates a future-proof investment. 3000 mm

PANEL SYSTEM - CAELUM **POST** Post (H) mm 2200 x 200* 800 x 200 2200, 3000 Panel Panel Panel 2200 x 300* Panel 800 x 300 2200 x 700* Panel 800 x 700 Panel Panel 2200 x 800* 800 x 800 800 800 x 1000 Panel 2200 x 1000⁹ 1200 Panel 2200 x 1200* Panel 800 x 1200 2200 2200 x 1500* 800 x 1500 Available in mesh size 50x50 mm Available in UR and UX design Post Frame UR: 19x19x1 mm or UX: 30x20x1.25 mm 60 (D) x 40 (W) x 1.5 (T) mm *Available in mesh size 50x50 mm Wire UR: 2.5x2.5 mm or UX: 3.0x3.75 mm and 100x50 mm

Smart accessories complete the overall picture

All installations are unique. We know that. That's why our smart accessories are developed to meet the demands of our customers and their applications. This ensures that our components and systems work together.







2 Raising foot UR/UX
Used on panel joins where there is not a post.



PostOur posts have a stable design and are the backbone of our systems.



Bracket 60x40 - Post
Locate posts behind panels.
Simple to fit resulting in a neat
flush finish for the partition.



Extension brackets
A smart solution for taller Caelum
walls. Top fixing recommended
when building beyond 4400 mm.



END ProfileA flexible solution for adjusting the width of mesh panels on installation with ease. Retains the strength of the system.




Cut profileAn easy to use flexible solution for adjusting the height of mesh panels on installation. Retains the strength of the system.



Corner bracket
With our corner bracket kit, you
can easily adjust the angle of
the corner up to 180 degrees.





TROAX | MATERIAL HANDLING & LOGISTICS 9

The broad perspective

Many of our customers want a complete solution within material handling and logistics, something that we always work hard to fulfil.

A material handling and logistics environment consists of many elements that require attention. We can offer world-leading solutions for the entire logistics flow. Everything from the Troax Box to a large partitioned secure warehouse, combined with a mezzanine for maximum use of space.



Troax Box Our boxes are suitable for indoor and outdoor use, as a temporary or permanent solution.



Hinged doors We can offer hinged doors in various widths and with a variety of locking options.



Sliding doors We can offer sliding doors in various widths and with a variety of locking



Mezzanines Partitioning mesh walls on a mezzanine protect both materials and people from falling objects.



Shelves Our mesh shelves are sturdy and made from steel mesh, which allows easy access for light and water from sprinkler systems, for instance.





Enclosures Our Caelum wall system is flexible and can easily be adapted to fit in locations that are difficult to access.



Ceilings Our smart mesh ceiling solution allows in light, water from a sprinkler system, for instance, and also provides a good overview. The strong beam ensures a stable and secure ceiling structure.



Storage units Our storage solutions can be constructed with mesh panels or all steel panels. If the installation does not reach the building roof, we recommend using mesh



Protected area

Areas or products that need to be partitioned are effectively protected by our Caelum modular wall system. Our flexible doors create appropriate access.



Truck aisles In automated warehouses, safety and speed are important factors. The Caelum wall system provides a free route for goods without compromising on the safety of either goods or personnel. Compatible with our Panic Bar evacuation door.

Photo: Nedcon Magazijninrichting B.V.



Aerosol storage Excellent for storage of products with a risk of explosion. We offer mesh walls with 25x25 mm mesh to suit the particular application.



Anti-collapse system Fitting our Musca anti-collapse system is easy using brackets that fit most pallet racking types. The screen prevents pallet spillage.

TROAX | MATERIAL HANDLING & LOGISTICS 11 TROAX | MATERIAL HANDLING & LOGISTICS 10









Partitioning with mesh walls and ceiling

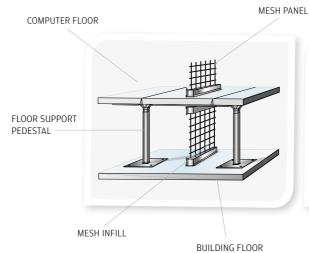
Our mesh panels or All steel panels are an excellent alternative to brick wall installations in cost terms and are an excellent complement to partitioning walls. You can build the wall right up to the existing ceiling or, alternatively, use our mesh ceiling, which provides an excellent overview, access for light and sprinkler systems and prevents unauthorised persons from gaining access.

Our panels are fitted with ease using smart attachments and can be used in most environments. The strong Z beam ensures a stable and secure ceiling structure.

Secure solutions for server rooms

Our modular systems, with or without mesh ceilings, can be fitted at any height. The mesh panels allow complete air flow circulation and can be adjusted to fit around existing installations and other obstacles. A complete installation with mesh panels or All steel panels are available.

All steel panels provide greater seclusion. A number of solutions can be used for in fill under computer floors (picture below) and above suspended ceilings.



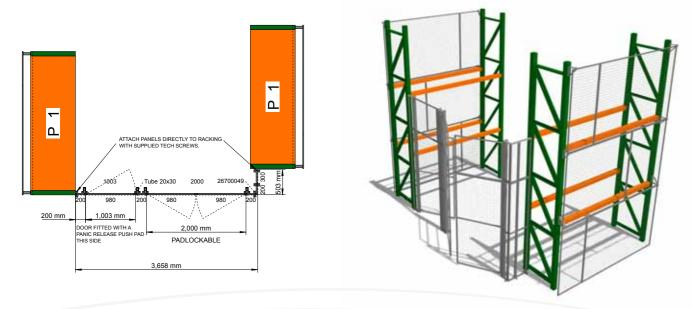




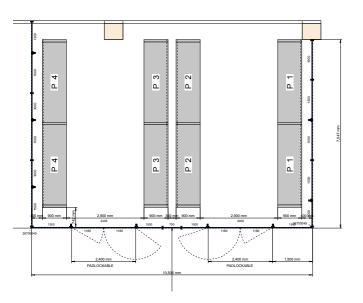


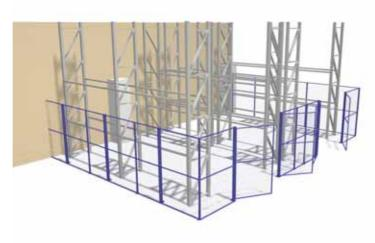
Drawings and overview in 2D and 3D

We have extensive experience of protecting people and materials in dangerous environments. Our sales staff can easily guide you through the different stages so that the solution we offer meets your needs.



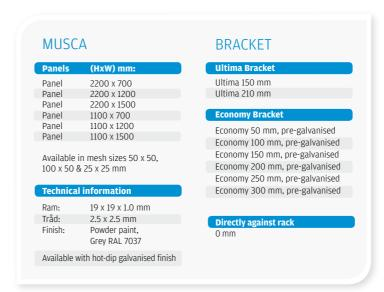
Imagining how a solution may look before the material has been ordered can be difficult. We can solve that problem using our Configura drawing and 3D rendering tool. Even before you order material from us, you can view our proposal via 2D and 3D generated drawings. The decision is easy. The design is done, you know what you are ordering.

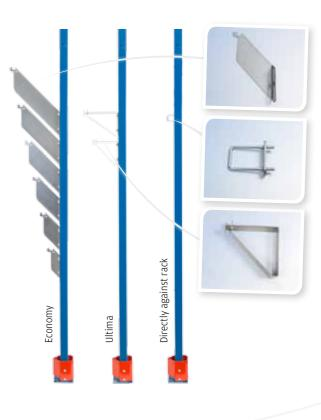




Musca

The Musca anti-collapse system prevents any risk of spillage from pallets in warehouse storage. This is a system that has been created for safe handling and storage of products in a logistics environment.
















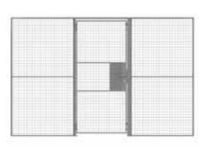


















Single hinged Door

We offer hinged doors in various widths with a number of locking options. Choose from Padlock, Assa cylinder, Euro cylinder, Electric strike or Panic Bar.

Standard dimensions

Door leaf Width 940, 980, 1140, 1180 mm

Door leaf Height 2100 mm

Door Width 1000 mm, 1200 mm

Locking options: Padlock, Assa cylinder, Euro cylinder, Electric strike or Panic Bar.

Double hinged Door

Of course, we also offer double hinged doors in several widths with a number of different locking options.

Single Sliding Door (Single rail)

We offer sliding doors in various widths with a number of locking options.

Standard dimensions

Door leaf Width 940, 980, 1140, 1180 mm

Door leaf Height 2100 mm

Door Width 2000 mm, 2400 mm

Locking options: Padlock, Assa cylinder and Euro cylinder.

Standard dimensions


Door leaf Width 940, 980, 1140, 1180 mm

Door leaf Height 2100 mm

Door Width

900 mm, 1100 mm, 1900 mm, 2900 mm

Locking options: Padlock, Assa cylinder, Euro cylinder and Electric strike.



end frames. A bi parting sliding door in a single rail was installed for access.

Double Sliding Door (Single rail)

Of course, we also offer double sliding doors in several widths with a number of different locking options.

Standard dimensions

Door leaf Width 940, 980, 1140, 1180 mm

Door leaf Height 2100 mm

Door Width 1900 mm, 2300 mm

Locking options: Padlock, Assa cylinder and Euro cylinder.

Double Sliding Door (Double rail)

You can also have your sliding door in a double rail. Perfect when you want to divide a secured space. Available in various widths with a number of different locking options.

Standard dimensions

Door leaf Width 940, 980, 1140, 1180 mm

Door leaf Height 2100 mm

Door Width 2x900 mm, 2x1100 mm

Locking options: Padlock, Assa cylinder and Euro cylinder.

Linear Sliding Door

When you need a door with a clear opening height, you need our Linear Sliding Door. The design is such that no overhead track is required-therefore there is no headroom restriction.

Standard dimensions


Door leaf

Height 2100 mm

Opening width: 2800 or 4000 mm Construction width: 7200 or 9900 mm

Locking options: Padlock, Assa cylinder and Euro cylinder.

TROAX MATERIAL HANDLING & LOGISTICS 18





Information Panels

Stable and impact-resistant panels to cover all needs



50x50

50x50 mm mesh panels are an ideal solution for providing a safe working environment that allows natural light and ventilation.

Tube UR: 19x19x1 mm or UX: 30x20x1.25 mm Wire UR: 2.5x2.5 mm or UX: 3.0x3.75 mm

Heights: 800 and 2200 mm **Widths:** 200, 300, 700, 800, 1000, 1200, 1500 mm



25x25

25x25 mm mesh panels are adapted for applications that require a high level of s afety, such as storing aerosols, or hazardous or high-value goods. The panels allow in natural light and ventilation

Tube UR: 19x19x1 mm Wire UR: 2.5x2.5 mm

Heights: 1100 and 2200 mm **Widths:** 700, 1200, 1500 mm



100x50

100x50 mm mesh panels are a lighter alternative to 50x50 mm, but still a perfect solution for providing a safe working environment.

Tube UR: 19x19x1 mm Wire UR: 2.5x2.5 mm

Heights: 1100 and 2200 mm

Widths: 200, 300, 700, 800, 1000, 1200, 1500 mm



URSP

UR SP modular all steel panels are ideal for creating storage areas for storing goods out of sight. They are made from profiled steel sheet and are available in a number of different standard widths.

Tube UR: 19 x 19 x 1mm Sheet Steel: 0.7mm

Heights: 2200 mm

Width: 200, 300, 700, 800, 1000 and 1200 mm

All panels are delivered powder-coated as standard with a grey RAL 7037 finish.

Component information Locks

Powerful locking options with safety level as the starting point



Euro cylinder

We offer a number of different Euro cylinders. Contact your seller for more information.



Assa

We offer a number of different ASSA cylinders. Contact your seller for more information



Padlocks

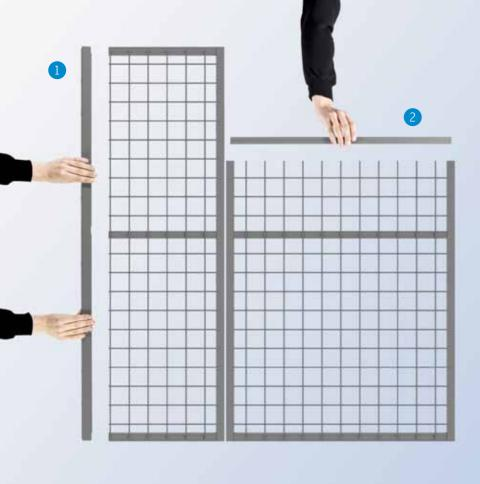
Where cylinder locked doors are not required, you can specify our doors as padlock type. Contact your seller for more information.



Panic bar

If you need emergency evacuation facilities, then choose our Panic bar door. The door is available as a hinged door with cylinder locking. Contact your seller for more information.





• END profile

The END profile is a flexible solution for adjusting the width of the mesh panel while still retaining strength and stability.

Cut profile

The Cut profile is a flexible solution for adjusting the height of mesh panels.

END and Cut profile are accessories that are fully compatible with all TROAX mesh panels and systems.

Z profile and Drop over mesh shelves

Troax offers two different types of mesh shelves for storage environments, Z profile and Drop over. Both meet insurance requirements, as the water from sprinkler systems can easily penetrate the mesh shelves.



Light is allowed through and dust does not build up in the same way as on a steel shelf. Another example of the benefits of our shelves. Items slide easily on our mesh: the depth wires are always welded on top face of the panel.

The Z profile shelf is positioned between the beams, while the Drop over shelf is laid over the beams. Use a Z profile shelf where the UDL (Uniformly Distributed Load) requirements are high and the light, cost effective Drop over shelf for lower UDL requirements.







The customer in focus



Perfect workflow with Configura Light

Configura is the in-house program Troax use for drawing and pricing. Configura "Light" has been developed especially for our customers to utilize, enabling the design of specific layouts using Troax products.

One click away from everything you need

TROAX customer login is an online resource at www.troax.com that gives you access to technical product information.









Configura Light

News

rs Installat

Product Database

Constant development of tools

At www.troax.com you'll find information on TROAX products and assembly instructions 24 hours a day. Developments and improvements are constantly taking place.

High-quality tests

TROAX has its own research and development department, which continually works to optimise our products and system solutions. All tests are carefully documented and form the basis for our product development.





Grey increases visibility

TROAX can supply mesh panels and systems in any colour. But the grey colour of our mesh panels and systems is not just chance. The grey colour makes it easy for the eye to see through the panel.





Troax, Belgium
Tel: +32 15 28 17 30
E-mail: info@troax.be

VECSA International -Consultoria e Sistemas de Sequranca Ltda. Brazil Tel: +55 11 3528 4567 E-mail: vendas@troax.com.br

Gunnebo Troax China Sales Tel: +86 21 546 629 78 E-mail: info.china@troax.cn

Troaks d.o.o, Croatia
Tel: +385 47 64 20 71
E-mail: info.croatia@troax.com

Troax CZ s.r.o. Czech Republic Tel: +420 312 246 820 Tel: +420 312 246 821 E-mail: info@troax.cz

Troax Denmark A/S Tel: +45 43 71 02 33 E-mail: info@troax.dk

Troax Nordic AB, Finland Tel: +358 106 171 746 E-mail: info@troax.fi

Troax SAS, France
Tel: +33 479 96 66 30
E-mail: info@troax.fr

Troax GmbH, Germany
Tel: +49 6127 9079 0
E-mail: info@troax.de

Troax Italy S.R.L
Tel: 800 787 005
E-mail: info@troax.it

MORITA & COMPANY, Japan Tel: +81 568 77 1241 E-mail: service@morita-c.co.jp

Troax BV, Netherlands Tel: +31 252 370 154 E-mail: info@troax.nl

> Troax Nordic AB, Norway Tel: +47 22 80 42 00 E-mail: info@troax.no

Troax Polska Sp. z o.o. Tel: +48 (61) 663 27 02 E-mail: info@troax.pl

TROAX SK s.r.o. Slovakia Tel: +421 903 655 625 E-mail: pavol.kapral@troaxsk.sk

Votem Autotech Co., Ltd.South Korea Tel: +82 (0)52 283 0501 E-mail: andrew.kim@mdtkorea.net Troax Systems, S.L. Spain Tel: +34 93 568 40 00 E-mail: info@troax.es Troax Systems Tel: +34 91 103 25 79 E-mail: madrid@troax.es

Troax AB (Head Office), Sweden
Tel: +46 370 828 00
E-mail: info@troax.com
Troax Nordic AB
Tel: +46 370 828 00
E-mail: info@troax.se

Troax Schweiz AG, Switzerland
Tel: +41 55 451 61 61
E-mail: info@troax.ch

Troax Endüstri Insaat, Turkey
Tel: +90 212 607 24 94
E-mail: murat.daskin@troax.com

Troax UK Ltd, United Kingdom Tel: +44 1793 542 000 E-mail: info@troax.co.uk Lee Manufacturing Ltd Tel: +44 1384 777 441

Tel: +44 1384 277 441 E-mail: info@troaxlee.co.uk

*Troax, Inc. USA*Tel: +1 (615) 730-7581
E-mail: info@troax.us

